# **Completing clinical supervision reports**

#### 44 Steps

Created by WDAT Creation Date June 9, 2023 Last Updated July 27, 2023



## From your dashboard click on Create

You can also click the + button in the top righthand corner of your screen

Exercise kalizen Dashboard Timeline - Do	ocuments FAQs Goals Reports -		+ 🖡 • 🕠
Profile			_
	Jake Neale (training account only)	)	
Trainee - Clinical Radiology			
	View profile		
Current information			Collapse
Specialty Clinical radiology			
6 Jun, 2023 - 12 Jun, 2024 (View)			
Educational Supervisor - Clinical Radiology Amy Marks (training account only)			
6 Jun, 2023 - 12 Jun, 2024 (View)			
Inbox –	Create a new event -	Assessment goals	Ø -
		05	
Welcome to the RCR's e-portfolio test site	Create		RIOD: STI Others
Welcome to the RCR's e-portfolio test site PUBLISHED ON: 6 JUN, 2023	Create	FRCR 1 – Anatomy FRCR 1 – Physics	NOD: STI Others
		FRCR 1 – Anatomy FRCR 1 – Physics Mini–IPX	0%
PUBLISHED ON: 6 JUN. 2023 Welcome to the RCR's e-portfolio test site. Thank you for taking part in this user testing session. The RCR is	Create Learning resources and upcoming courses –	FRCR 1 – Anatomy FRCR 1 – Physics Mini-IPX Rad-DOPS	0%
PUBLISHED ON: 6 JUN, 2023 Welcome to the RCR's e-portfolio test site. Thank you		FRCR 1 - Anatomy FRCR 1 - Physics Mini-IPX Rad-OOPS MSF	0% 0% 0%
PUBLISHED ON: 6 JUN. 2023 Welcome to the RCR's e-portfolio test site. Thank you for taking part in this user testing session. The RCR is	Learning resources and upcoming courses – Royal Marsden Interesting Cases teaching group: an interactive teaching programme that is open to all and will	FRCR 1 – Anatomy FRCR 1 – Physics Mini-IPX Rad-DOPS	0%
PUBLISHED ON: 6 JUN. 2023 Welcome to the RCR's e-portfolio test site. Thank you for taking part in this user testing session. The RCR is	Learning resources and upcoming courses – Royal Marsden Interesting Cases teaching group: an	FRCR 1 - Anatomy FRCR 1 - Physics Mini-IPX Rad-DOPS MSF Teaching Observation QIPAT	0% 0% 0%

## STEP 2

# Click on Clinical supervision report in the Supervision section of the create menu

What would you like to cre	eate?
Admin and approvals	
CCT application	
Out of programme approval	
Update your personal or training details	
Supervision	
Assign educational supervisor and specialty	PDP goals
Assign training post, OOPA, or period of leave	Supported return to training - Clinical radiology
Clinical supervision report Educational supervision report	Timetable



# Enter the start and end dates for the supervision report

Fields marked with ★ :	are required.					LAST SAVED: TODAY AT	7:24 PM
-							
	added onto vour timeline as a S	GHARED event. On	ly users with p	ermission	s to view this	event on your timeline will	be
This event will be a able to view this event							
able to view this event							
able to view this event			End date ★				
able to view this event			End date ★ 9/6/2023				
able to view this event ate occurred on ★	t.		9/6/2023			e the date on which this	

## STEP 4

# Select the purpose of the supervision report from the drop down list

RCR	kaizen risr/advance	Dashboard	Timeline -	Documents	FAQs	Goals	Reports -	
Please s	select the pur	pose of this supervi	sion report ★					
Clinica	al supervisor	's end of post revie	ew					•
Clinica Inform	al supervisor nal/interim m		v					
	grade ★	s end of post revie	ew					
								•
Clinical	rotation goals	s report						
Gener	rate report							
	nd curriculum Start Date ★	n evidence summar	y report					
1/8/20	20							



Select Clinical supervisor's induction report from Please select the purpose of this supervision report

kalzen risr/adv	ance Dashboard	Timeline 🗸	Documents	FAQs	Goals	Reports -		
	e purpose of this superv						¥	
Training grade	*						Ŧ	
			•			re your induction me discussion with your	· ·	

#### STEP 6

# You should ensure that you have completed a custom goal set for your attachment prior to the induction meeting with your supervisor

Your custom goals will be pulled into this report so that you can review these with your supervisor



## Click on Generate report to pull your goals into the report form

kaizen risr/advance	Dashboard	Timeline 🗸	Documents	FAQs	Goals	Reports -	
Please select the purp							
Clinical supervisor's Training grade *	induction report	:					•
ST3							•
	sustom goals w		-			re your induction meeting with your discussion with your clinical superv	
Generate report							
What support is require	red to enable you to	o achieve these ol	piectives?				

#### STEP 8

## Complete the remaining information in the form

#### STEP 9

## You can attach any supporting documents by clicking on Attach files



## Enter the name of the supervisor you would like to complete the form

As you type your clinical supervisor should appear beneath the text box and you can select their name from the list

	n of this form can be filled in by users with these roles: RCR College Controller, Clinical Supervisor
Start typing	to search
You can only invite a user's name or e	users with a Kaizen account to fill in the next section. After typing at least 3 characters, we will suggest matches from known users in Kaizen. You may enter mail address
Fill in on the san	le device
No Yes	

#### STEP 11

## Click on Submit to send to your clinical supervisor

Once their section is completed, the report will be published to your timeline

	of this form can be filled in by users with these roles: RCR College Controller, Clinical Supervisor
Who would you li	e to fill in the next section of this form? ★
Start typing t	) search
You can only invite a	sers with a Kaizen account to fill in the next section. After typing at least 3 characters, we will suggest matches from known users in Kaizen. You may enter
a user's name or en	ill address
Fill in on the same	device
No Yes	
100	

STEP 12

If you are with your clinical supervisor when you create the report form, they can fill in their section before you submit the form.



Check Fill in on the same device and the assessor's section will appear

🕹 Attach files					
The next section of th	s form can be filled in by u	isers with these roles: F	RCR College Contr	oller, Clinical Supervisor	
Who would you like to fi	in the next section of this fo	orm? ★			
Start typing to sea	ch				
You can only invite users w a user's name or email addi Fill in on the same devic	955	next section. After typing at le	east 3 characters, we	vill suggest matches from known us	ers in Kaizen. You may enter
a user's name or email addi	955	ext section. After typing at le	east 3 characters, we	vill suggest matches from known us	ers in Kaizen. You may enter
a user's name or email addi Fill in on the same devic No Yes	955	ext section. After typing at le	east 3 characters, we	vill suggest matches from known us	ers in Kaizen. You may enter
a user's name or email addi Fill in on the same device No Yes Summary of discu	3	ext section. After typing at le	east 3 characters, we	vill suggest matches from known us	ers in Kaizen. You may enter
a user's name or email addi Fill in on the same device No Yes Summary of discu	ession with trainee	ext section. After typing at le	east 3 characters, we t	vill suggest matches from known us	ers in Kaizen. You may enter

#### **STEP 14**

## **Click on Submit**

If the supervisor completes their section on the same device, they will receive an email when you submit the form asking them to confirm that they are happy with the information in the form before the report is completed.

	Please describe any support agreed to enable the trainee to achieve their goals
	This might include courses; e-learning activity; targeted clinical experience
	📩 Attach files
-	
	Submit Save as draft



Select Clinical supervisor's mid-point review from the drop down list

		9/6/2023	
Please indicate the date on which this event occurred.		If this event spans multiple days, please indicate the date on which this finishes.	
Description (optional)			
Please select the purpose of this supervision repo	rt 🛨		
Clinical supervisor's mid-point review			•
Training grade ★			
Clinical rotation goals report			

#### STEP 16

## You can pull through a range of data into your form



Select the date range covered by the supervision review and click Generate report

Training grade ★					
Clinical rotation goa	ls report				
Generate report					
WPBA and curriculu	m evidence summar	v report			
Select Start Date ★		,			
1/8/2020					
Select End Date ★					

#### **STEP 18**

## Do this for all available reports

You can pull through summaries of the training posts you have completed, your PDP goals, previous educational or clinical supervision reports, and your workplace-based assessments and supporting evidence

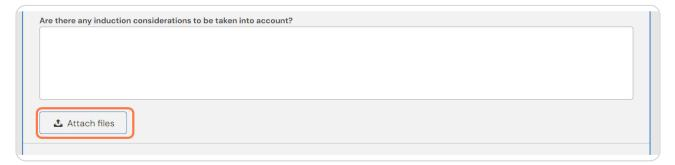
Training grade ★		
		▼
Clinical rotation goals report		
Generate report		
WPBA and curriculum evidence summary report Select Start Date ★		
1/8/2020		
Select End Date ★		
22/5/2023		
Generate report		
Clinical supervision report summary Choose a Start Date ★		
1/5/2019		
Choose an End Date ★		
22/5/2023		



## Complete the remaining information in the form

#### **STEP 20**

## You can attach any supporting documents by clicking on Attach files



#### STEP 21

### Enter the name of the supervisor you would like to complete the form

As you type your clinical supervisor should appear beneath the text box and you can select their name from the list

The next sect	on of this form can be filled in by users with these roles: RCR College Controller, Clinical Supervisor
Who would you	like to fill in the next section of this form? $\star$
Start typing	to search
	e users with a Kaizen account to fill in the next section. After typing at least 3 characters, we will suggest matches from known users in Kaizen. You may enter
a user's name or	
ill in on the sa	ne device
No Yes	



# Click on Submit to send to your clinical supervisor

Once their section is completed, the report will be published to your timeline

The next section of th	is form can be filled in by users with these roles: RCR College Controller, Clinical Supervisor
Who would you like to f	II in the next section of this form? ★
Start typing to sea	irch
You can only invite users w a user's name or email add	ith a Kaizen account to fill in the next section. After typing at least 3 characters, we will suggest matches from known users in Kaizen. You may enter ress
Fill in on the same devi	10
No Yes	

#### STEP 23

If you are with your clinical supervisor when you create the report form, they can fill in their section before you submit the form.

#### **STEP 24**

Check Fill in on the same device and the assessor's section will appear

<b>織</b> R	Kalizen Dashboard Timeline - Documents FAQs Goals Reports -
	🕹 Attach files
	ne next section of this form can be filled in by users with these roles: RCR College Controller, Clinical Supervisor ho would you like to fill in the next section of this form? *
You	start typing to search u can only invite users with a Kaizen account to fill in the next section. After typing at least 3 characters, we will suggest matches from known users in Kaizen. You may enter user's name or email address
Fill No	l in on the same device       Yes
Su	ummary of discussion with trainee
Su	pervisor's summary of discussion with trainee *
Ple	ease describe any support agreed to enable the trainee to achieve their goals



## **Click on Submit**

If the supervisor completes their section on the same device, they will receive an email when you submit the form asking them to confirm that they are happy with the information in the form before the report is completed.

	e any support agreed to enable the trainee to achieve their goals	
This might inclu	e courses; e-learning activity; targeted clinical experience	
🕹 Attach	ïles	
		_
Submit	Save as draft	

# # Creating a record of an informal meeting

8 Steps

#### STEP 26

## Select Informal/interim meeting from the drop down list

Informal/interim meeting	▼
Training grade ★	
ST3	Ψ

**STEP 27** 

## Complete the remaining information in the form



## You can attach any supporting documents by clicking on Attach files

lease provide v	
	ur comments on what has gone well during the period under review, areas for development, and any other relevant details.
🕹 Attach	

#### **STEP 29**

## Enter the name of the supervisor you would like to complete the form

As you type your clinical supervisor should appear beneath the text box and you can select their name from the list

The next sectior	of this form can be filled in by users with these roles: RCR College Controller, Clinical Supervisor
	e to fill in the next section of this form? *
Start typing to	search
You can only invite u a user's name or em	sers with a Kaizen account to fill in the next section. After typing at least 3 characters, we will suggest matches from known users in Kaizen. You may ent all address
Fill in on the same	device
Fill in on the same	device



## Click on Submit to send to your clinical supervisor

Once their section is completed, the report will be published to your timeline

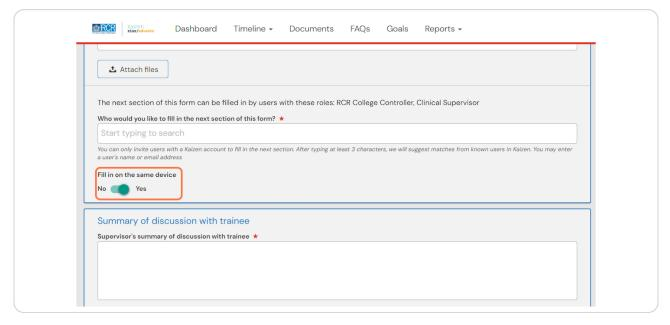
The next section of	f this form can be filled in by users with these roles: RCR College Controller, Clinical Supervisor
Who would you like	to fill in the next section of this form? ★
Start typing to	search
You can only invite use a user's name or email	rs with a Kaizen account to fill in the next section. After typing at least 3 characters, we will suggest matches from known users in Kaizen. You may enter address
Fill in on the same o	evice
No Yes	
	evice

#### STEP 31

If you are with your clinical supervisor when you create the report form, they can fill in their section before you submit the form.

#### **STEP 32**

Check Fill in on the same device and the assessor's section will appear





## **Click on Submit**

If the supervisor completes their section on the same device, they will receive an email when you submit the form asking them to confirm that they are happy with the information in the form before the report is completed.

s might include courses; e-learning a	activity; targeted clinical experience	
▲ Attach files		
Submit Save as draft		

# # Creating an end of post review

11 Steps

#### STEP 34

## Select Clinical supervisor's end of post review from the drop down list

Please	select the pur	pose of this supervi	ision report ★			
Clinic	cal supervisor	s end of post revi	ew			<b>~</b>
Specia	alty ★					

**STEP 35** 

## You can pull through a range of data into your form



Select the date range covered by the supervision review and click Generate report

Training grade * Clinical rotation goals report Generate report WPBA and curriculum evidence summary report Select Start Date * 1/8/2020 Select End Date * 22/5/2023	Clinical rotation goals report Generate report WPBA and curriculum evidence summary report Select Start Date * 1/8/2020 Select End Date *	RCR	kaizen risr/advance	Dashboard	Timeline -	Documents	FAQs	Goals	Reports 🗸	
Clinical rotation goals report Generate report WPBA and curriculum evidence summary report Select Start Date * 1/8/2020 Select End Date *	Clinical rotation goals report Generate report WPBA and curriculum evidence summary report Select Start Date * 1/8/2020 Select End Date * 22/5/2023	Training	g grade ★							
Generate report WPBA and curriculum evidence summary report Select Start Date * 1/8/2020 Select End Date *	Generate report         WPBA and curriculum evidence summary report         Select Start Date ★         1/8/2020         Select End Date ★         22/5/2023									Ψ
WPBA and curriculum evidence summary report Select Start Date * 1/8/2020 Select End Date *	WPBA and curriculum evidence summary report Select Start Date * 1/8/2020 Select End Date * 22/5/2023	Clinical	l rotation goals	report						
Select Start Date * 1/8/2020 Select End Date *	Select Start Date ★           1/8/2020           Select End Date ★           22/5/2023									
1/8/2020 Select End Date *	1/8/2020 Select End Date * 22/5/2023	Gene	erate report							
Select End Date *	Select End Date ★ 22/5/2023	WPBA a	and curriculum	evidence summar	y report					
	22/5/2023	WPBA a Select	and curriculum Start Date ★	evidence summar	y report					
22/5/2023		WPBA a Select s 1/8/20	and curriculum Start Date ★	evidence summar	y report					
		WPBA a Select 3 1/8/20 Select 1	and curriculum Start Date ★ D2O End Date ★	evidence summar	y report					

#### **STEP 37**

## Do this for all available reports

You can pull through summaries of the training posts you have completed, your PDP goals, previous educational or clinical supervision reports, and your workplace-based assessments and supporting evidence

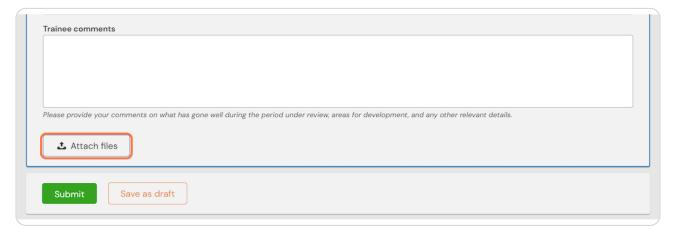
Training grade ★			
			v
Clinical rotation goals report			
Generate report			
WPBA and curriculum evidence summary rep Select Start Date ★	port		
1/8/2020			
Select End Date ★			
22/5/2023			
Generate report Clinical supervision report summary Choose a Start Date *			
1/5/2019			
Choose an End Date ★			
22/5/2023			



## Complete the remaining information in the form

#### **STEP 39**

You can attach any supporting documents by clicking on Attach files



#### STEP 40

## Enter the name of the supervisor you would like to complete the form

As you type your clinical supervisor should appear beneath the text box and you can select their name from the list

	is form can be filled in by users with these roles: RCR College Controller, Clinical Supervisor	
	II in the next section of this form? ★	
Start typing to se	irch	
'ou can only invite users v user's name or email ado	ith a Kaizen account to fill in the next section. After typing at least 3 characters, we will suggest matches from known users in Kaizen. You may ress	ente
ill in on the same devi		_
~		
Ves Yes		



# Click on Submit to send to your clinical supervisor

Once their section is completed, the report will be published to your timeline

The next section	of this form can be filled in by users with these roles: RCR College Controller, Clinical Supervisor
Who would you lik	e to fill in the next section of this form? $\star$
Start typing to	search
You can only invite u a user's name or em	sers with a Kaizen account to fill in the next section. After typing at least 3 characters, we will suggest matches from known users in Kaizen. You may ente ail address
Fill in on the same	device
No Yes	

#### STEP 42

If you are with your clinical supervisor when you create the report form, they can fill in their section before you submit the form.

#### **STEP 43**

Check Fill in on the same device and the assessor's section will appear

Baltern tist/delinee Dashboard Timeline - Documents FAQs Goals Reports -	
L Attach files	
The next section of this form can be filled in by users with these roles: RCR College Controller, Clinical Supervisor	
Who would you like to fill in the next section of this form? ★	
Start typing to search	
You can only invite users with a Kaizen account to fill in the next section. After typing at least 3 characters, we will suggest matches from known users in	n Kaizen. You may enter
a user's name or email address	
Fill in on the same device	
No Yes	
Summary of discussion with trainee	
Supervisor's summary of discussion with trainee ★	
Please describe any support agreed to enable the trainee to achieve their goals	



## **Click on Submit**

If the supervisor completes their section on the same device, they will receive an email when you submit the form asking them to confirm that they are happy with the information in the form before the report is completed.

Discuss describes and the superclass second to superclass the test of
Please describe any support agreed to enable the trainee to achieve their goals
This might include courses; e-learning activity; targeted clinical experience
🕹 Attach files
Submit Save as draft



